Technical Report # 1802

Project ICEBERG Exploration: Using Implementation Science to Guide Preschool Reading Disabilities Prevention

P. Shawn Irvin

Leilani Sáez

Marissa Pilger

Julie Alonzo

Jane Squires

Liz Twombly

Gerald Tindal

University of Oregon



Published by

Behavioral Research and Teaching University of Oregon • 175 Education 5262 University of Oregon • Eugene, OR 97403-5262 Phone: 541-346-3535 • Fax: 541-346-5689 http://brt.uoregon.edu

Note: Funds for this dataset were provided by the U.S. Department of Education: Office of Special Education Programs (OSEP) #H327S150007.

Copyright © 2018. Behavioral Research and Teaching. All rights reserved. This publication, or parts thereof, may not be used or reproduced in any manner without written permission.

The University of Oregon is committed to the policy that all persons shall have equal access to its programs, facilities, and employment without regard to race, color, creed, religion, national origin, sex, age, marital status, disability, public assistance status, veteran status, or sexual orientation. This document is available in alternative formats upon request.

Abstract

In this technical report, implementation strategies from the first two years of Project ICEBERG exploration are described. Over this period of time, a new preschool assessment, curricular activity, and teacher training tool called the Learning Receptiveness Assessment-Greenhouse application, was iteratively developed, refined, and piloted to better support preschool children's literacy, behavioral, and working memory processing skills and facilitate improved learning as they approach the transition to kindergarten and beyond. During the exploration phase of tool implementation, we gathered experts from the field of assessment and early learning to determine and evaluate areas of need and contextual fit such as the availability and allocation of tool-appropriate support resources, the readiness of the tool for use across diverse classroom contexts, and its fit and alignment with relevant state and community initiatives and support systems. We highlight associated lessons learned that can influence effective and sustained tool implementation, namely the importance of observing and studying variations in tool use in actual preschool classrooms over protracted periods of time and identifying gaps in stakeholder alignment, with the goal of helping researchers build on our experience in their own work.

Project ICEBERG Exploration: Using Implementation Science to Guide Preschool Reading Disabilities Prevention

There is growing realization that to benefit from early learning investment, effective implementation strategies must be used in developing, piloting, and scaling up innovations. The development of innovations to support evidence-based approaches to teaching and learning in preschool is critical, but they must also be accepted, implemented as intended, and sustained over time (Kainz & Metz, 2016). To support such ends certain elements should be present across each stage of implementation (e.g., exploration, installation, initial implementation, and full implementation; Metz & Bartley, 2012): (a) expert *teams* to lead and monitor implementation, (b) *data and feedback loops* to support decisions for ongoing improvement, and (c) *sustainable infrastructure* to promote and grow capacity (Metz, Naoom, Halle, & Bartley, 2015).

Implementation teams, composed of individuals with expertise in initiating and steering innovations (Metz & Bartley, 2012; Metz, Bartley, et al., 2015; Meyers, Durlak, & Wandersman, 2012), (a) enact improvement and sustainability approaches to support core innovation components, (b) build capacity, (c) use data- and outcome-driven problem-solving, and (d) apply system change to support scaling-up (see Coffman, 2007). *Data and feedback loops* serve as a basis for engaging in structured ongoing evaluation, refinement, and improvement steps (Chinman, Imm, & Wandersman, 2004). Generally speaking, high quality and timely information is used to improve decision-making. *Implementation infrastructure* drives desired change (see, for example, Active Implementation Frameworks [AIF]; Fixsen, Blase, Naoom, & Wallace, 2009; Fixsen, Naoom, Blase, Friedman, & Wallace, 2005), building both general and innovation-specific capacity at the individual and organizational levels (Flaspohler, Duffy, Wandersman, Stillman, & Maras, 2008). For example, building general capacity through teacher

and leadership buy-in and a positive and facilitative culture and climate are integral for successful implementation because such approaches contribute to the people's willingness to dedicate time, resources, and staff to implementing core components. Educator buy-in and positive school culture also increase people's commitment to gaining parental support and collaborating across linked organizations.

Researchers implementing innovations in educational settings can utilize principles underlying implementation science, namely the systematic use of research- and evidence-based practices to improve child learning, as a guiding framework. To develop tools for improving education outcomes is not enough; researchers must employ strategies to leverage expertise for ongoing improvement, use data to drive decision-making, and build human and organizational capacity necessary for sustaining and scaling up innovations in ways that support their specific project needs. Principles underlying the overarching elements ideally manifest across stages of implementation, with progress determined based on supporting empirical evidence.

In general, the initial exploration stage focuses on "assessing the needs of the community, considering the possibilities for meeting those needs, judging the feasibility of different program models to meet the identified needs, and deciding on a plan of action and the resources needed to enact the plan" (Metz, Naoom et al., 2015, p. 11). By evaluating innovation need, its fit into existing systems, capacity for implementation, available resources, and readiness for scaling up across the field, researchers can adhere to principles underlying core elements while adapting them to fit project idiosyncrasies (Blase et al., 2013). Here again, it is not enough to simply document that an innovation or tool works—researchers must also ascertain *how, where*, and *why* the innovation is successful. Documenting the particular conditions under which an innovation is successful simultaneously sets the stage for implementation in similar contexts and

across diverse education settings. The purpose of this report is to document implementation strategies from the *exploration* stage of Project ICEBERG, a project funded to support databased decision-making in preschool classrooms using a tablet-based assessment tool.

Project ICEBERG

The Office of Special Education Programs (OSEP) Stepping-Up Technology Implementation grant (CFDA 84.327S) funded Project ICEBERG (Intensifying Cognition, Early literacy and Behavior for Exceptional Reading Growth) to improve preschool data-based decision-making and prevent Reading Disabilities (RD) in 2015. Although research clearly supports the use of classroom-tools to measure developmentally important knowledge and skills in K-12 learning contexts, less research has focused on data-based decision-making (DBDM) processes—or the use of academic, behavioral and cognitive data to support instruction (see Tindal, 2013)¹. Still less research has focused on how to successfully use DBDM in preschool, a critical transitional period in which children learn how to learn (Rimm-Kaufman, Pianta, & Cox, 2000). Critically, effective preschool programs set the stage for future learning and can lead to long-term positive academic and behavioral outcomes in school through their effect on children's kindergarten readiness (Claessens, Duncan, & Engel, 2009; Yoshikawa et al., 2013).

However, a variety of unique challenges to successfully extending DBDM to preschool settings exist, including preschools' decentralized nature and programmatic diversity (i.e., quality, type [e.g., structure; play-based/learning-based/mixed, home-based, community-based, religious institution-based, center-based]), a lack of consensus and availability of effective

¹ Tindal (2013) synthesized over 30 years of classroom-based assessment and measurement research findings in K-12 learning contexts and outlines a program of future research designed to answer the need for systematic evidence-based trainings in data use and connected decision-making practices.

"curriculum" within the field, and loosely structured (or practically nonexistent) systems for professional development and training. Project ICEBERG sought to identify effective implementation strategies around a reliable and valid early screening tablet-based technology tool, called the Learning Receptiveness Assessment (LRA), which was designed to support preschool teacher DBDM and children's "literacy receptiveness" for improving reading achievement outcomes in kindergarten and reducing the risk of persistent RD.

When the project began, the LRA was a tablet-based screening tool that preschool classrooms could use to quickly identify which children were at greatest risk for exhibiting literacy, behavior, and cognitive processing (working memory) difficulties that would hamper learning if not addressed. Minimal training was required to administer the 15- to 20-minute tablet-based assessment—children were led through the pre-academic and working memory tasks via headphones, while teachers were guided to complete the brief behavior rating scale at their convenience through a simply-designed interface. Although the administration and functionality of the LRA operated as intended early on, more work was needed to develop supportive strategies and resources to enable teachers to engage in DBDM for taking sustainable actionable steps based on assessment findings, with minimal training and flexibility to "fit in" across diverse preschool settings.

In the first two years of Project ICEBERG (2015-2017), the exploration stage of the project, researchers and partnering stakeholders engaged in project-adapted implementation strategies and activities. Over this period, our team of researchers, comprising expertise in assessment and DBDM, early childhood, technology, beginning literacy development, learning difficulties, and teacher professional development, adhered to principles underlying the key elements of implementation science, designing activities to help ensure successful LRA

implementation to support DBDM at the preschool classroom level. More specifically, through documentation of preschool educator and stakeholder perceptions and needs around early screening and associated support resources and observing the use of the tablet-based LRA tool *in situ* and *over time*, researchers strategized to create and customize project activities based on research-based implementation science. For example, based on information gathered, it became clear early on in the exploration stage that a stand-alone assessment (and reported scores) would be insufficient for facilitating effective DBDM among preschool teachers.

Although teachers could administer the assessment with fidelity and obtain results, a gap existed in teachers' ability to *use the results* meaningfully to effectively reduce children's risk for RD in preschool classrooms. An expanded, scaffolded environment was needed to clearly link assessment-guided DBDM processes with preschool teachers' "instructional" practices, including assessment score interpretation (e.g., *Which children are at greatest risk for RD based on literacy, behavior, and cognitive processing difficulties*?), determining what children need (e.g., *How can children identified as at-risk be best supported so that weak areas are strengthened*?), and taking effective actionable steps with reflection (e.g., *How well are children benefitting from learning supports? What might need to be changed to better help them*?). Substantial differences in the extent to which preschool teachers intentionally guide children's learning emerged as an important barrier to DBDM: Without clear instructional anchors from which to monitor and evaluate children's progress, one cannot adequately determine and act upon their learning needs.

In light of existing diverse (and sometimes contentious) curriculum and philosophical approaches combined with limited professional development opportunities for sustainably implementing evidence-based practices (EBP), we explored and tested which EBP might be the most feasible and useful (i.e., effective and acceptable to both teachers and children) to implement across the year. Thus, rather than offer teachers a "treasure box" of learning activities and interventions from which they would be required to select and implement, we organized and embedded the most viable approaches into a systematic set of curriculum activities that supported building knowledge and skillsets measured by the LRA as the means to provide basic instructional anchors. We intentionally designed learning activities to flexibly fit with diverse pre-kindergarten approaches and conditions, with the aim of providing a supplemental curriculum in which teachers could easily implement EBP without extensive training. This approach required that a careful balance between intervention intensity and practical feasibility be struck, based on a "real classroom" understanding of "what works". Where possible, we repeated intervention strategies across months (e.g., within and across literacy and behavior activities) to support teachers' "on the job" learning over time. For example, regular repetition of EBP teaching/learning strategies across different targeted letters of the alphabet, allowed teachers to become deeply familiar and facile with the logistics of activities implementation, while strengthening and applying DBDM skills needed to effectively enact literacy learning activities framed by children's LRA and progress-monitoring results over time.

Figure 1 displays the initial (top) and revised current (bottom) ICEBERG logic models. The models include teacher-driven actions (in gray boxes) and three intended outcomes (right of initial model) that have advanced Project ICEBERG work around identifying strategies for sustainable implementation of the LRA tool for DBDM. In particular, in the first year of the project we identified and incorporated four main development strategies to support preschool teacher DBDM processes when using the LRA: (1) identification of at-risk children in a clear "High Priority Needs" (HPN) LRA score report, (2) creation of whole-class learning activities, with print-ready materials, comprised of high impact literacy and behavior self-regulation strategies embedded within systematic, easy-to-implement curriculum activities designed to support literacy receptiveness, (3) alignment of learning activities with opportunities for teacher monitoring and documentation of learning progress (*in situ* using a tablet-based *Activity Checklist* to facilitate ongoing DBDM practices) for children identified with HPN, and (4) development of teacher-friendly, proficiency-monitored training resources to educate providers about fundamental concepts and practices needed for high-quality effective tool use.

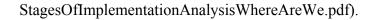
The result was the development of the framing Greenhouse web-based application (LRA-GH) for use beginning in Year 2 of Project ICEBERG. While the intended outcomes of the project remained the same across Years 1-2 exploration (i.e., growing children's literacy receptiveness through DBDM), we expanded the logic model in Figure 1 to incorporate the implementation strategies we adapted and employed. Based on teacher viewpoints and systematic observations of LRA-GH activities used in preschool classrooms (University of Oregon, 2015-2017a, b, c; University of Oregon, Fall, 2015-2017a; University of Oregon. Spring, 2015-2017a), teacher-driven actions (gray boxes) evolved in the following ways:

- The LRA administration window widened from two seasonal time-points (winterspring) to three (fall-winter-spring) over the preschool year just prior to kindergarten;
- Rather than teachers *determining* early RD risk, the LRA system *identifies* children at-risk of RD (as High Priority Needs [HPN]) based on their LRA performance; and
- Rather than *selecting* EBP strategies, preschool teachers *implement* whole-class
 intervention through EBP strategies organized into curriculum activities for
 monitoring the progress of children identified with HPN using an embedded Activity
 Checklist to reinforce ongoing evaluation of children's learning support needs.

Essentially, in the revised current logic model (Figure 1, bottom) preschool teachers complete the online training with embedded proficiency monitoring. This online training is intended to help them understand the fundamentals of LRA-GH system and DBDM, including LRA administration, meaningful score interpretation and use, and associated literacy and behavior curriculum activities, and how system components work together to enhance literacy receptiveness (to reduce RD risk and improve kindergarten reading outcomes). Once trained, preschool teachers administer the LRA in the fall and begin implementing LRA-GH activities monthly with all children, while specifically monitoring and responsively supporting the learning needs of children identified with HPN. Using the Activities Checklist, teachers report on and evaluate the effectiveness of their implemented curriculum activities each day, adjusting their classroom practices accordingly. The LRA is administered at two additional seasonal time points (winter and spring). The process of implementing curriculum activities in the whole class setting, individualizing support for children with HPN, and evaluating the effectiveness of curriculum activities and classroom practices is ongoing over the course of six months.

Summary and Report Context

In this report we detail the implementation strategies and activities that we undertook during exploration and associate them with improvements and "lessons learned" to document our steps with the aim of helping other researchers build on our experience. After describing the preschool sites and classrooms participating in the first and second year of Project ICEBERG, we frame the technical report based on selected Implementation Science activities outlined in a planning tool developed by the Active Implementation Hub (AIH) of the State Implementation and Scaling-up of Evidence-based Practices Center (SISEP) and the National Implementation Research Network (NIRN) and adapted for the exploration stage of Project ICEBERG (Blase et al., 2013; see https://implementation.fpg.unc.edu/sites/implementation.fpg.unc.edu/files/NIRN-



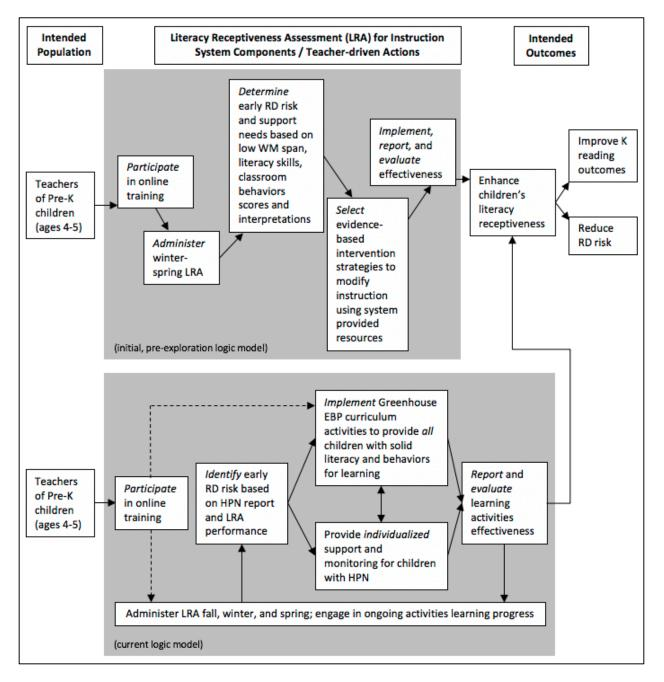


Figure 1. Initial (upper) and current (lower) Project ICEBERG logic models, with changes in teacher-driven actions (gray boxes) based on lessons learned during LRA implementation in Years 1-2 exploration. HPN = High Priority Needs; EBP = Evidence Based Practices.

Project ICEBERG Preschool Sites

In the first two years of Project ICEBERG, we worked with three preschool classrooms, housed in three distinct early childhood centers. All three served children in separate infant/toddler, preschool and pre-kindergarten classrooms and were located in western Oregon. In Year 1, we worked closely with one center (P1). In Year 2, we continued our work with the initial site and added two additional centers (P2 and P3). P3 discontinued participation early on in Year 2 due to staffing issues unrelated to the project. The two continuing centers (P1 and P2) were non-profit centers providing pre-kindergarten programming for children ages 4-5, with an average class size of 15 children (an approximate 1:8 teacher to child ratio). Participating classrooms each had a lead teacher and 1-2 support staff who were regularly present. Additionally, both centers used a strategic coupling of pre-academic- and play-based programming, and offered breakfast, lunch, and snacks during the day, included in the price of tuition. Both also used off-the-shelf marketed curricula and had experience using observational and site-developed assessments for identifying children's developmental needs.

Oregon Quality Rating and Improvement System: Preschool Ratings and Characteristics

The two participating preschool sites in Years 1 and 2 were rated as 4-star programs by the Oregon Quality Rating and Improvement System (OR-QRIS), a state-based system designed to raise "the quality and consistency of child care and early learning program" (Western Oregon University, 2018), whereas P3, which discontinued their participation early in Year 2, was rated a 3-star QRIS program. The QRIS was originally developed in the late 1990s. Currently, all 50 states and several U.S. territories have statewide or regional QRIS in various stages of implementation (i.e., fully implemented, implemented and under revision, or in a piloting phase). Originating in 2011, OR-QRIS expanded statewide in 2014 and evaluates early childhood programs based on a set of 16 standards that resulted from a crosswalk between the Head Start Performance Standards, the National Association for the Education of Young Children (NAEYC) accreditation standards, the Oregon Early Learning and Kindergarten Guidelines, and the State of Oregon licensure requirements (National Center on Early Childhood Quality Assurance, 2018). Broadly speaking, the OR-QRIS, recently revised and now called QRIS-Spark, rates preschools based on:

- Program administration and business practices,
- Staff qualifications and training,
- Family partnerships,

Evaluation of child learning and development is, in part, based on the use of research-based curricula and valid and reliable early screening and assessment tools (Western Oregon University, 2018). Designed to provide a simple and clear process for evaluating Oregon early childhood programs, the QRIS-Spark system assigns participating sites a "star score" ranging from 2 (committed to improving quality) to 5 (excels in essential standards that support quality learning for all children). ORIS ratings are available free to the public through an online repository (see http://triwou.org/projects/gris).

Four-star preschool programs *exceed* the Oregon QRIS-Spark standards. These sites were the target audience for LRA-GH implementation during the exploration stage because their practices most closely align with the DBDM goals of Project ICEBERG. Namely, four-star rated programs have many qualities important to implementing LRA-GH tablet-based assessment and curriculum activities designed to help identify and reduce the risk for RD. Unlike lower-rated two- and three-star rated programs, four-star programs:

Children's learning and

Health and safety, and

development.

- Conduct child developmental assessments at least twice during the year;
- Use enhanced materials and curriculum that promote equity, diversity, and inclusion;
- Use tools to individualize teaching strategies for each child;
- Include daily whole group activities;
- Have documented guidelines for adult-child interactions that support children's learning, language, and concept development;
- Provide direct instruction and support on children's social skills; and
- Require staff to complete regular self-assessments on their professional performance.

Thus, because 4-star quality rated preschool programs consistently engage in early screening, demonstrate a willingness to assess, identify, and address individual child learning needs, including preparation for kindergarten entry, and are aware of the need for (and perhaps have greater opportunities to participate in) professional development—they possess qualities important to the core of the work in Project ICEBERG. Our use of the QRIS system ratings was intentional to control for particular contextual quality factors. We selected these sites as our target preschool population during the exploration stage so that we could more clearly identify necessary resources and strategies to support sustainable LRA-GH implementation in sites deemed likely to effectively engage in and adopt DBDM practices.

In terms of screening and assessment, children enrolled in P1 and P2 are administered the Ages and Stages Questionnaire, 3rd Edition (ASQ-3; Squires, Bricker & Potter, 2009), a widely used developmental and social-emotional screener co-completed by the parent(s) and the lead preschool teacher or administrator (after a period of classroom observation and familiarity). Results from the ASQ-3 help P1 and P2 staff identify and address possible developmental delays early on in the children's preschooling. The lead teacher and staff in P1 and lead teacher and an

administrator in P2 also administered a formative assessment called the Teaching Strategies GOLD[®] (TS GOLD), a web-based assessment that evaluates children individually in developmentally appropriate facets of social/inter-personal, self-regulation, early literacy, early math, and fine motor skills (Herman & Tabors, 2010). While both sites had two official check-points at the beginning and end of the academic year, informal ongoing observations were also conducted across the school year to help initiate early intervention screening and supports from external community resources for children identified as being at-risk for developmental delays. TS GOLD data were collected using a tablet and computer in P1 and using a paper-pencil version in P2. Both sites tabulated results and shared them with parents at seasonal parent-teacher conferences, with full reports also provided to parents at the end of the school year.

Participating Preschool Site 1

Preschool site 1 (P1) was the first preschool to join Project ICEBERG beginning in fall 2015. P1 is 501(c)(3) non-profit preschool and has been providing childcare care for over five decades. P1 provides part- and full-day child care and preschool programming to children aged 3 months to five years, grouping children into "rooms" based on age and developmental stage determinations to meet child needs. LRA-GH implementation took place in the pre-kindergarten classroom with 16 children (12 full-time, and 4 part-time) aged 4-5 years over both years of exploration (2015-2017). The classroom was run by a female lead teacher with assistance from two support staff who remained in the classroom for 18 years at the start of the project. P1 took a "balanced approach" to child learning, incorporating both academic- and play-based activities. A typical day in P1 consisted of a combination of organized and free academic and play-related activities, group discussion circle, rest, and snacks and meals. Academic and play-based

activities centered around early literacy (e.g., alphabet/phonics), math (e.g., counting, numeracy, patterns), art and music, and sensory and tactile (e.g., clay and dough). Learning activities were typically child-driven, based on children's needs and interests, rather than completely thematically-driven, and were drawn from Creative Curriculum[®], advertised as a hands-on, project-based preschool curriculum. Behavioral support at P1 was provided based on collaboration between the lead teacher and support staff around strategies that combine individual child and classroom needs with the P1 vision and mission. Notably, neither computers nor tablets were a systematic part of P1's instructional practices, although the lead teacher reported being adept with touch-screen technology and using such technology during some music activities (and to administer the TS GOLD).

Participating Preschool Site 2

Preschool site 2 (P2) joined Project ICEBERG in fall 2016, the second year of exploration. P2 is also is 501(c)(3) non-profit organization and has provided preschool services for over four decades. P2 provides part- and full-day preschool programming to children two to five years old, and recreational programming for elementary-age children from kindergarten through fifth grade before and after school, grouping children into "classrooms" based on age and developmental needs. Implementation of the LRA-GH took place in the pre-kindergarten classroom, with 14 children aged 4-5 years. The classroom was run by a female lead teacher and two assistants. Because the center is a converted house, the classroom served as both a main thoroughfare to outside play and the site's kitchen, making the location of the pre-kindergarten class unique. The lead teacher at P2 had taught in a preschool classroom for 30 years.

P2 used a "play-based approach" to child learning and actively discouraged the use of paper-based curriculum materials. A typical day in the P2 pre-kindergarten classroom started

with two mixed classrooms of younger and older children (aged 3-5) collectively grouped in a single room as they were dropped off at the center. Once moved to their preschool classroom, the children received a blend of mostly "free-choice" (child-directed) play, exploration, and learning-related social and academic activities based on the HighScope[®] curriculum, advertised as a hands-on, child-centered program for the development of cognitive, social, and physical skills. Learning activities took place in whole-class and small-groups and were organized around children's interests that were often thematic and linked across weeks. Activities typically included a combination of storybook reading, gardening, art, and music and movement, with little use of "worksheet" activities. Playtime inside and outside was abundant and interspersed throughout the preschool day. Notably, at the beginning of their participation in Project ICEBERG technology, was not an integrated or routine part of P2's assessment or curricular practices. Outside of taking and searching for pictures related to classroom activities or emergency use, smart phones and tablet devices were largely unused in the classroom prior to LRA-GH implementation. In a focus group, P2's lead teacher emphasized her trepidation with computer- and tablet-based technology at the beginning of her Year 2 participation (University of Oregon, Fall 2015-2017a), and she completed the TS Gold using the paper version.

Effective Implementation Activities During the Exploration Stage of Project ICEBERG

As described earlier, the main focus of Project ICEBERG was to identify effective implementation strategies around the LRA early screening tablet-based technology tool. Although the overall desired outcome of Project ICEBERG remained the same across the two years of exploration, enhancing preschoolers' literacy receptiveness to reduce the risk of RD and improve kindergarten reading outcomes (see Figure 1), the desired teacher-driven DBDM practices and the associated support and resources necessary to achieve that outcome expanded Project ICEBERG Exploration

based on important lessons we learned. Over the course of the exploration phase, results from on-site field observations (University of Oregon, 2015-2017b), beginning- and end-of-year focus groups (University of Oregon, Fall 2015-2017a; Spring 2015-2017a), beginning- and end-of-year teacher surveys (i.e., *Implementation Needs* and *Implementation Assets and Challenges* surveys, respectively; University of Oregon, Fall 2015-2017b; Spring 2015-2017b), and hour-long teacher interviews (University of Oregon, 2015-2017a) guided the development of new supports and the refinement of existing supports, and served as our multi-method sources for ongoing data and feedback loops. The initial LRA iteratively developed into the LRA-GH, an inclusive early screening and reporting, curriculum, and teacher training innovation designed to more comprehensively support preschool teachers' DBDM in a cohesive manner with respect to their own classroom practices and targeted learning outcomes.

Convening Experts to Drive Implementation

Expert stakeholders in the fields of early childhood education, behavioral intervention, professional development, and implementation science were identified and recruited to help the research group drive development and sustainable implementation of the LRA (and subsequent LRA-GH system). The *Advisory Board* for Project ICEBERG included experts from academia and the local and regional early learning communities. We describe the involvement of key members below. An early childhood expert from the University of Oregon provided Project ICEBERG with ongoing project support and guidance, including tool development feedback to ensure that the LRA-GH components would be developmentally appropriate and adequately support preschool teacher implementation needs. A second Advisory Board member with broad academic and community-based expertise in early childhood intervention provided tool feedback, implementation guidance (locally and state-wide), and facilitated project activities. A

third Advisory Board member provided guidance related to implementation science practices (e.g., from NIRN and SISEP) for scaling up the tool. In addition, Project ICEBERG's research group leader Dr. Leilani Sáez served as a project liaison to the county's Early Learning Alliance (ELA), a non-profit organization and regional Early Learning Hub of the broader Early Learning Division of the Oregon Department of Education (ODE) that builds collaboration between early childhood and K-12 educators, health care and social service providers, local businesses, and parents to improve outcomes for teachers and children. This connection with the hub and its members provided tool feedback, implementation guidance, and ongoing project support (e.g., site recruitment, large-scale survey dissemination).

Analyzing Data to Determine Need and Prevalence of Need

At the beginning of exploration, we conducted a statewide survey to learn more about the field's readiness to implement a tablet-based screening tool to support and improve teacher DBDM in preschool settings. We sought professional opinions from Oregon early learning stakeholders to help us identify implementation strategies, including those related to obstacles to sustainable integration of the LRA tool in preschool contexts. The survey, entitled *Innovation Needs and Solutions*, consisted of a combination of constructed (open text box) and selected-response (multiple-choice) items and was administered online over a three-week window in October-November 2015, with no compensation provided for responding. A secure platform made data collection and analysis anonymous and efficient. In order to cast a "wide net" of possible stakeholder respondents, we used a non-probability sampling approach, inviting early learning professionals with whom the Advisory Board and the research group were familiar through direct email and encouraging them to invite their colleagues. In addition, we supplied a direct link to the survey through websites that the research group manages with significant

educator traffic (http://www.brtprojects.org and https://www.easycbm.com). In total, fifty-seven early learning professionals and stakeholders responded to the survey.

While full survey results are published in a technical report (see Irvin, Pilger, Sáez, & Alonzo, 2016), two key findings impacted LRA development and implementation during exploration and are important to note here. First, respondents almost uniformly agreed that early screening was critical to identifying and meeting the learning needs of struggling children. Second, although the importance of coupling early screening results with targeted/individualized instruction was clear, professionals also specified significant shortcomings in current preschool practice that resulted in inadequate support for children, including:

- Gaps in screening and eligibility processes related to accurately and comprehensively identifying children at-risk of poor outcomes and/or learning disabilities;
- Deficiencies in teacher assessment and instructional knowledge and skills—including a lack of resources to support professional improvement;
- Inequitable access to high-quality preschool programming for at-risk children; and
- Misalignment between preschool and kindergarten systems in terms of academic and behavioral expectations and goals.

These findings are consistent with prior research, and they made clear the need to develop a tool that could easily identify children at-risk for learning difficulties, provide equitable teacher access to curriculum and monitoring strategies driven by EBP (i.e., without requiring extensive or specialized training), and that could help planfully bridge the developmentally critical transition from preschool to kindergarten with opportunities to learn and practice targeted skills (Reynolds, Magnuson, & Ou, 2010). In particular, the survey findings (and our later exploration work) highlighted a critical challenge: How to adequately address identified literacy weaknesses and related classroom behavior and cognitive processing difficulties in preschool classroom settings that vary widely in their approach, motivation, and resources. Furthering this challenge is the relative newness of state-wide standard expectations for guiding high-quality practices, which are still in their infancy (e.g., the Oregon Early Learning Standards were released in 2016), and have yet to substantially improve wide disparities in practice and weak cohesion to kindergarten.

Selecting Targeted Areas to Address Need

Based on the obstacles to implementing a tablet-based early screening tool pinpointed by early learning professionals in the *Innovation Needs and Solutions* survey (Irvin et al., 2016), two main areas of need at the *teacher* and *preschool* levels were identified that, if addressed by the LRA-GH, would help preschool teachers effectively and sustainably engage in DBDM in

their classrooms. These two main areas of need are displayed in the table to the right, along with the resultant supports noted earlier (see *Project ICEBERG*

Teacher- and Preschool-Level Areas of Need and Associated DBDM Development Strategies and Supports During Exploration	
1. Improving teachers' early screening and instructional knowledge and skills	 Online training and proficiency tool HPN identification and reporting
2. Supporting integration of a tablet-based assessment and instruction tool into classroom practices	 LRA-GH curriculum activities Activity checklist with embedded HPN child monitoring

section, above, pp. 6-7). Development strategies targeting these areas were driven by the key elements that should be present across each stage of implementation—leveraging expertise during implementation, ongoing data and feedback loops, and fostering sustainable infrastructure.

Identifying Practices and Interventions Matching Targeted Areas of Need

For new innovations and intervention tools to be usable, sufficient detail must be clearly available to stakeholders and educators so that they are implemented as intended and sustainably within and across diverse contexts, and importantly, so that they can be further refined and improved upon over time as new knowledge is gained and additional capacity built during

implementation through research-practitioner partnerships (SISEP, 2013). Thus, a key step in Project ICEBERG around identifying the EBP and development work that would target the areas of need was detailing and demonstrating the exact nature of the LRA (and resultant LRA-GH) tool for project partners and potential future partners during Year 3 and from the early childhood

Principles, Values, Outcomes, and Essential Functional Features Guiding LRA-GH Implementation	
Principles	The LRA-GH provides (a) early screening assessment to instruction DBDM support, and (b) scaffolded resources for implementing EBP to reduce preschool children's risk of RD.
Values	 The LRA-GH system values the critical roles of the following in preschool classrooms: Assessment-guided DBDM practices Evidence-based classroom learning strategies Teacher "on-the-job" professional development Diverse forms of high-quality engagement Teacher and child scaffolded support In this context, the LRA-GH values empirical research as a guide for evidence-based assessment and instructional practices.
Outcomes	Use of the LRA-GH will result in enhanced preschool use of DBDM assessment, instruction, and evaluation practices to strengthen children's pre-reading development and reduce RD risk.
Essential Functional Features	 Low-cost, easy-to-implement with minimal need for extensive or specialized training Assessment and monitoring for guiding instructional support and evaluation Flexible yet systematic, thematically organized approach to coexist with existing classroom practices

community during scale-up. The table to the right details the principles and values related to

teacher actions and intended teacher/child outcomes that define the LRA-GH and yield its essential features—details that framed development activities during exploration (SISEP, 2013).

It is important to consider the information contained in the preceding tables relative to the LRA-GH logic models presented earlier in Figure 1, including the evolution to the revised current logic model during exploration. Together, information conveyed in the current logic model and two tables offer a cohesive picture of the LRA-GH system—the essential features, how they function, and the intended outcomes for preschool teachers and children. Additionally, it is important to couch these identified principles, values, and associated outcomes within the broader task of assessing *contextual fit*, or "the match between the strategies, procedures, or elements of an intervention and the values, needs, skills, and resources of those who implement and experience the intervention" (Horner, Blitz, & Ross, 2014, p. 3). The LRA-GH tool needed to be designed based on and comprised of research-driven and evidence-based assessment and instructional principles and supports that when implemented by preschool teachers could cohesively and flexibly integrate with their "everyday" routines and practices, while simultaneously and iteratively improving them. In other words, the match between the LRA-GH and preschool settings helps determine if the tool is effectively and sustainably implemented, overcoming contextual obstacles, and producing the desired teacher and child outcomesimproved DBDM practices in the preschool classroom, and enhanced literacy receptiveness with a reduction in the risk of RD and improved reading outcomes in kindergarten, respectively.

Assessing Contextual Fit of the LRA-GH: Supports, Usability, Fit, and Capacity

During the exploration stage, we adapted portions of The Hexagon Tool (see Blase, Kiser, & Van Dyke, 2013), a tool designed to guide implementation-informed assessment of innovations and intervention tools in education and other social sciences settings, to help evaluate and improve relevant areas of contextual fit for the LRA (and ensuing LRA-GH) tool (Metz, Louison, Lanier & Looper, 2018). Subsequent to determining field needs and their prevalence regarding a technology-based screening tool through analysis of the *Innovation Needs and Solutions* survey of early learning professionals (i.e., the two main areas of need displayed in the left side of the table on p. 19), we devised and conducted development activities with P1 and P2 with the goal of evaluating and improving the *supports, usability, fit* and *capacity* of LRA-GH implementation (i.e., the resultant supports displayed along the right side of the table displayed on p. 19). The development activities associated with each of these four areas, in part, comprise contextual fit and are detailed in the following section.

Supports. During exploration, it is crucial to understand the availability and allocation of existing (or the development of new) resources to allow for initial adoption and sustained implementation of an innovation or intervention tool in context (Blase, Kiser et al., 2013). Over the first two years of Project ICEBERG, resource-based development activities focused on facilitating the implementation of strategic evidence-based DBDM practices for making principled and meaningful use of LRA scores to reduce RD risk through technology and teaching supports. In Year 1, we focused on identifying for teachers "recommended" assessment administration models for sustainable practice (e.g., "pull-out" or "keep-in", in which children are assessed outside or inside of their classroom, respectively), key classroom routines in which to anchor learning activities (and embed well-known EBP intervention strategies) to flexibly work across diverse sites, and crucial teacher supports for initiating DBDM practices within the preschool context. For example, weekly observations and interviews were conducted with P1's lead teacher at the end of observed preschool days over winter and spring (University of Oregon 2015-2017a, b). These observations and interviews focused on testing the feasibility,

acceptability, and effectiveness of implementing specific curriculum activities, by systematically examining curriculum activity features that worked best/worst, staff preparation time expended, the quality of teacher-child interactions, and the degree to which children demonstrated success in their emerging proficiency with targeted concepts and skills.

We also queried the P1 staff about suggested changes, and additional resources needed. Through this focus on the team (and not just the lead teacher), we learned about the need to provide learning activity implementation supports that could be used by any adult, with or without training or familiarity with the LRA-GH tool. Classroom teachers may depart in the middle of an activity to go on break, leaving other adults (e.g., therapeutic specialists, parents, site directors, or teachers from outside the preschool classroom) to facilitate the activity. This need for flexible supports led to the development of Table Top resources that briefly provide activity facilitators with an activity's purpose, directions, necessary materials, and suggested questions to facilitate child engagement and understanding. Findings from these observations and interviews were considered alongside P1's responses to the end-of-year survey entitled *Implementation Assets and Challenges* (University of Oregon, Spring 2015-2017b), which helped the research team learn more about the utility and challenges surrounding the LRA after implementation in Year 1 and helped guide the development of support enhancements the following year.

In Year 2 the LRA app dashboard was extended to include the Greenhouse application (i.e., the LRA-GH). Accessible through a user-friendly monthly calendar, the app enabled teachers to document planning for their "own days" to support cohesive and integrated monthly activity planning. Through the GH application dashboard, teachers could select any daily learning activity plan (composed of Circle, Story, Play, and two table activities), with nearly

identical design formats used for both literacy and behavior activities. Additionally, we launched the LRA-GH support website (https://lra-greenhouse.brtprojects.org/) to provide private access to the expanded LRA-GH app, printable curriculum activity and support materials, and teacher training modules from a secure location. Based on Years 1 and 2 beginning- and end-of-year focus groups and survey feedback (University of Oregon, Fall 2015-2017a, b; University of Oregon, Spring 2015-2017a, b), we also embedded online teacher supports, including curriculum activities, directly into the LRA app. From these data, we learned participating teachers preferred online supports over printed manuals and guides that would require them to reference physically-separated resources. In addition, we learned that in order for these online supports to be used, they had to be brief, easy to read, with a clear connection to classroom practices.

Based on Year 2 feedback, we refined how support materials were organized (printready) on the website and added images of classroom activity set-up to help remind teachers about the unique features of each activity, to better support teachers' learning about LRA-GH activities, and help facilitate how they coordinated their preparation. Toward the end of Year 2, the online teacher training tool was developed from earlier face-to-face training feedback and teacher coaching targets (i.e., areas in which teachers required follow-up support). We developed six modules to address teachers' need for knowledge related to assessment (both administration and meaningful score use), strategic activities use, and learning receptiveness concepts (e.g., growing strengths in emergent literacy and behavior regulation, as well as supporting working memory processing for effective learning). Screenshots of LRA-GH features and images and videos of set-up and implementation in classrooms were key components of the training content, in response to teachers' expressed desire for real-world visual supports for their learning (University of Oregon, 2015-2017a). Selected-response proficiency questions were embedded throughout each module to document teachers' developing knowledge and understanding, with feedback auto-generated based on correct/incorrect responses.

In Year 2, we also worked closely with teachers to design the Activities Checklist, a support for documenting the ongoing learning progress of children with HPN. We shared drafts and discussed the design to ascertain its fit with preschool teachers' needs and capacity to use it, and field-tested an early version in classrooms. We solicited teachers' feedback about ideal data reporting for ongoing monitoring of children's progress and DBDM processes such as individualizing activities and adapting their typical practices to meet the learning needs of children identified with HPN (University of Oregon, 2015-2017a; University of Oregon, Fall 2015-2017a; University of Oregon, Spring 2015-2017b). Future development work will include the addition of another support, an *implementation fidelity checklist*, to help preschool program directors observe whether teachers are implementing learning activities as intended.

Usability. The readiness of an innovation or intervention to be used and adapted across diverse contexts should be evaluated in exploration—including an examination of how feasible, engaging, and applicable essential features and associated support resources are for effective and sustained implementation (Blase, Kiser et al., 2013). Oftentimes, scarce financial and training resources are obstacles to adequately serving preschool children, in particular for identifying and meeting the learning needs of children with or at risk for disabilities (Barnett & Carolan, 2013), findings reinforced by Oregon early learning professionals completing the *Innovation Needs and Solutions* survey (Irvin et al., 2016). Thus, from the earliest stages of exploration, development and implementation focused on making the LRA-GH widely available at a low-cost, with limited demands on technology and professional development training to give the tool greater utility in preschool sites with limited and widely-varying financial and staff resources/support. For

example, wireless tablets were chosen as the mechanism to implement the LRA-GH due to their low cost (a high quality and reliable tablet can cost less than \$200), portability, and ability to be handled and used in preschool classrooms easily.

Additionally, aware that teachers have limited time, we designed online teacher training modules to be completed at teachers' convenience. Each training module was designed to take 30-45 minutes or less, with exit-and-return capabilities built in to address completion interruptions. When the minimum proficiency is obtained in all modules, teachers may print their completion certificate to earn Oregon early childhood training credits (an implementation need expressed by teachers and early childhood stakeholders; University of Oregon, 2015-2017a; University of Oregon, Spring 2015-2017b). While obviously a resource that supports initial adoption and sustained implementation of the LRA-GH, the teacher training developed in Year 2 also serves to alleviate expensive and laborious in-person teacher training and modeling that was necessary during exploration, but would be cost and time inhibitive for the research group and preschools during scale-up of the tool. In addition, the user-friendly "on-demand" nature of the training allows teachers to revisit concepts and move at a pace that fits their learning needs.

Based on teachers' expressed desire to learn on a "need to know" basis, we developed three types of one-page "How To" support materials: Technology use (e.g., navigating the tablet), curriculum activities implementation (e.g., selecting quality environmental print), and assessment-related decision-making (e.g., interpreting scores for meaning). These guiding support resources helped to make the technology easier to operate, the preparation and enactment of curriculum activities manageable, and decision-making (both big and small) clearer. Teacher feedback indicated that they preferred this constrained approach because it enabled them to easily and repeatedly find the information when needed, and these resources were perceived as

more accessible (in terms of their interest in reading them) than if they had been combined in a single hard-copy or electronic manual (University of Oregon, 2015-2017a, b).

Curriculum activities were also augmented to improve the utility of the LRA-GH tool by creating feasible, engaging, and learning-goal-targeted activities and supports. In Years 1 and 2, we engaged in improvement cycles to revise and refine learning activities based on weekly inclass observations and in-person teacher feedback gleaned from post-activity interviews (i.e., teacher approaches to and feedback about classroom implementation and child learning outcomes were documented). For example, based on observation and interview findings, we developed additional support resources (e.g., activity intentional phrasing, word lists, Table Toppers, and implementation guidance documents) to enable more effective use of our strategic learning activities given preschool teachers' busy classroom environments.

Based on high demands on teachers' working memory that were repeatedly observed (e.g., forgetting what they had been doing or saying during activity implementation after an interruption), it became clear that we needed to develop supports for teachers to maintain the learning goal focus despite their near-constant mental multi-tasking. Suggested "intentional phrasings" for the activities, although initially viewed skeptically by teachers, were quickly embraced as a means to implement regularly-repeating activities as intended. Teachers reported this linguistic and memory support as an asset of the tool because it allowed them to quickly understand learning activity targets and more efficiently identify and address the needs of children needing extra support in "real time".

Previously described user-friendly Table Toppers also helped teaching assistants to implement activities as intended—allowing them to take greater ownership of children's learning without training or direct supervision/guidance by the lead teacher. In Year 2, outside

interventionists were regularly observed using the Table Toppers to quickly adapt activity steps (e.g., modifying expectations for paper cutting), as needed, for children with disabilities, to enable their full inclusion. Combined, these developments were noted by teachers as useful tool features that made the LRA-GH easy to use (University of Oregon, 2015-2017a, b).

In future development, we plan to create information technology (IT) support on the LRA-GH website to help teachers manage their practice and increase the tool's usability, particularly for teachers who may be less comfortable with technology. As stated earlier, educators at P1 and P2 expressed varying degrees of experience and comfort with computer- and tablet-based technologies in their classrooms, including using such technologies to assess and deliver learning activities. Similar variation in experience and comfort was found by respondents in the *Innovation Needs* survey (Irvin et al., 2016). These responses mirrored barriers commonly cited to incorporating technology tools in K-12 classroom settings, including a hodgepodge of sometimes disconnected purposes underlying technology use, lack of support resources, negative or apathetic attitudes and beliefs, and limited knowledge and skills (for example, see Bebell, Russell, & O'Dwyer, 2004; Hew & Brush, 2007).

Encouragingly, despite varying levels of technology experience and fear, both P1 and P2 effectively used the LRA-GH tool by the end of their project participation. It is important to note, however, that the efficiency with which the lead teachers in P1 and P2 fully implemented the tool was impacted by their differing degrees of initial comfort with technology. Their initial comfort with using a tablet also impacted the substance and amount of in-person teacher training and modeling we provided during exploration.

Lessons learned during the exploration phase play an important role in the enhancements we have incorporated into the LRA-GH. For example, the availability of frequently asked questions (FAQ) on the LRA-GH website, formulated using the feedback we gleaned from classroom observations, post-activity interviews, and beginning- and end-of-year focus groups and surveys, should help make the tool more usable for teachers who, like the lead teachers in P1 and P2, have diverse backgrounds in terms of experience and comfort using technology to deliver classroom assessment and learning activities. Along these lines, IT support provided directly to preschool teachers by technical staff supporting the research group would be an important supplement to the FAQs. Such ongoing IT supports can offer explicit assistance for unique technical difficulties preschool educators have experienced when learning to use the LRA-GH tool. Participating teachers could submit questions and concerns to IT support staff through an online form or contact them directly via email. In short, FAQs would serve as prescient help for addressing difficulties already observed and those deemed more universal in nature, while "live" IT support would offer teachers assistance in resolving their specific concerns or problems—both making the LRA-GH more usable for diverse users.

Fit. The fit of an intervention into and across diverse, and often hierarchical, contexts should also be strategically addressed in exploration—including its alignment with related initiatives, structures, and support systems (Blase, Kiser et al., 2013). A guiding theme of our work was that we wanted the LRA-GH to "fit" with existing practice, rather than replace it. Research-based innovations are not always sustainable in real-world practice, including those aimed at integrating technology into classroom practices (Hew & Brush, 2007). By respecting diverse preschool cultures, we sought to create conditions under which EBP would coexist with unique, high-quality approaches. This consideration was a critical factor as most preschools are businesses and tools should benefit, not undercut, the organization—a fundamental difference between preschools and K-12 public schooling. For example, preschools rely upon their

uniqueness to maintain a competitive edge within the market, and while the shared use of a standard curriculum or tool may help to ensure consistency in early childhood development, it should not replace what makes providers distinctive and useful for those they serve. Briefly mentioned earlier, one example of development work that bolstered the fit with our participating classrooms (P1 and P2) during exploration was the revised calendaring interface that blended and integrated LRA-GH activities with teachers' everyday practices, including their "own days", with printing capability available to help the lead teachers and their classroom assistants remain organized. This feature helped to make clear the supplemental design of LRA-GH learning activities and our aim to integrate them with preschool classrooms' existing practices.

Similarly, an overriding theme of our work was to make the LRA-GH friendly and accessible to diversely educated teachers—including those formally prepared through postsecondary coursework as well as those who have been "community educated" through experience in the field. As a result of different education and preparation backgrounds, preschool teachers may see their professional roles differently. Thus, we were particular about words we used to help aspects of the tool be widely understood and applicable. For example, after identifying five fundamental activities common in most high-quality preschool classrooms, we carefully renamed them within our tool to expand their use beyond particular site philosophies. Through preschool site and webpage visits we learned how preschool sites vary widely in how they reference these classroom routines (even when the activities are the same). For example, "circle" time for some preschool sites connotes a specific time for whole-group learning about weather, calendar, and songs, whereas in other sites, this "carpet" time is used as an opportunity to gather less formally for group conversation early in the day. By naming what we would consider a basic 15-minute common time for learning together in the morning "Explain" we created a shared terminology for a particular activity that supersedes pre-conceived expectations about "circle" or "carpet" time. This naming convention provides teachers with the opportunity to decide how they want to best integrate "Explain" into their morning. In this way, we acknowledged and valued their unique identities while also encouraging them to become part of a broader community of practice through the use of the LRA-GH.

More broadly, we have sought through our work on Project ICEBERG and the LRA-GH to align with state-level investment in equitably improving preschool to kindergarten outcomes. This investment includes the recent release of the Oregon Early Learning and Kindergarten Guidelines, the result of state-sponsored collaboration between a range of experts in higher education, early learning and K-12 practice, and community support agencies. These guidelines are designed to communicate well-defined expectations for what young children should know and be able to do as across development, including as they transition from preschool into kindergarten, in five interrelated domains: Approaches to Learning, Social-emotional Development, Language and Communication, Literacy, and Mathematics (ODE, 2017).

Although currently a work in progress, we have preliminarily identified several areas of possible alignment between the LRA-GH and targeted learning outcomes in the Early Learning and Kindergarten Guidelines across the five development and learning domains (displayed in Figure 2). As providers work to align their practices with the Oregon Early Learning and Kindergarten Guidelines and the QRIS-Spark early childhood rating system, it is also important that new assessment, learning activity, and teacher training tools like the LRA-GH also align with this shared view for early childhood development. In doing do, such tools can be actively responsive to state-sponsored initiatives (like those in Oregon) that seek to formally align early learning and K-3 systems to improve reading and math achievement—including the development

of comprehensive assessment and data systems that link preschool with the early primary years, and early primary years with later public schooling (The White House Summit on Early Childhood Education, 2014).

In future work, we plan to widen the net of possible preschool partners to explore the fit, utility and feasibility of the LRA-GH tool with other preschool settings. Future work, including in Year 3, will extend beyond QRIS-Spark 4-star rated centers (i.e., P1 and P2) to 4- and 5-star rated home providers, and include classroom settings with mixed ages (e.g., ages 3-5). Given the inherent range in programmatic diversity and the varying philosophical and curricular approaches of preschool sites in Oregon and beyond, examining the fit across such settings is critical to sustainable implementation and effective scaling up of the LRA-GH.

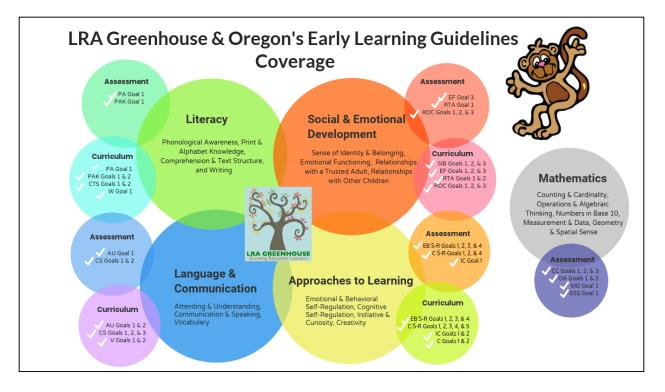


Figure 2. Areas of alignment between the LRA-GH and the Oregon Early Learning and Kindergarten Guidelines (ODE, 2017).

Capacity. Studying the capacity to use an innovation or intervention as intended—

including in ways that foster buy-in from providers, practitioners, and families to sustain,

improve, and broaden its use over time—is important during exploration (Blase, Kiser et al., 2013). Alongside identifying 4-star QRIS-Spark centers as our target audience (i.e., intended users) during exploration, because of their screening and enhanced curriculum activities practices, in Year 2 we used pre-participation self-evaluations through a beginning-of-year focus group, *Implementation Needs* survey, and structured observations followed by one-hour individual interviews to evaluate sites' readiness and capacity to implement the LRA-GH. An extension of these efforts under development is a formal *Classroom Readiness Checklist* that is comprised of essential elements (i.e., classroom arrangement and routines, teacher behaviors and instructional practices) that preschool classrooms should have in place before implementing the LRA-GH. The checklist will be included on the public facing page on the website and available to potential LRA-GH users to self-evaluate their readiness to implement the LRA-GH tool.

In general, we have found that site buy-in largely depends on the center's underlying philosophy and interest in intentionally supporting children's transition to kindergarten in a developmentally appropriate way. Although financial and technological concerns played an initial role in centers' buy-in and support for LRA-GH use, they mattered less than the degree to which curriculum learning activities were perceived as aligned with how much the center emphasized a play or pre-academic orientation. For example, centers focused more on academics wondered why activities didn't teach all 26 letters of the alphabet, whereas mostly play-based centers wondered why teacher directed activities were necessary. In contrast, because of the time-saving design of the LRA and growing expectations for collecting and using assessment data to improve outcomes, the assessment component of the tool was fairly widely accepted by most centers we approached. Centers that described themselves as "balanced" in their approach were most receptive to trying and continuing with the LRA-GH at their site.

In addition, teacher buy-in involved facilitating an understanding among educators that they have the capacity and ability to prevent RD through their classroom practices. Based on our interview work, it became clear that preschool educators struggle to be seen by others as professionals (and not babysitters), and yet, most have fragmented (or no support for) systematic professional development to back them. To help address this need, we had a professional video made to explain the importance of the fundamental underpinnings of the LRA-GH system (i.e., pre-academic knowledge [literacy and early math], self-regulation behaviors, and thinking supports [working memory] and their association with learning difficulties in young children). This professional video serves as freely-available, public-facing information that is posted on the website (https://lra-greenhouse.brtprojects.org), and aims to improve buy-in and build capacity to implement the LRA-GH tool by helping to frame the critical professional role of prekindergarten teachers during children's transition to kindergarten. The video demonstrates to preschool teachers how they can help to reduce RD risk by building children's receptiveness for learning before they begin formal schooling.

Important to future work regarding LRA-GH implementation capacity are inadequacies in Oregon's early learning databases. Unlike the state's K-12 databases, in which children are assigned a unique service set identifier (SSID), currently there are no unique identifiers for prekindergarten children. Thus, there is not yet a state-wide data system in place to facilitate the sharing of information from the LRA-GH to the kindergarten setting. The creation of a mechanism to link early learning and K-12 systems could substantially improve communication and collaboration between preschool and kindergarten educators. Such a coherent system could help identified child needs become more efficiently understood and met early in kindergarten. Through our work with teachers during exploration, we know that they intend to use LRA-GH Project ICEBERG Exploration

information despite this data system gap for parent conferences and to put individual score reports in child folders to be shared with kindergarten teachers. In anticipation of a time when the state might adopt unique child identifiers for preschool children, we have built placeholders for this information in the LRA-GH system, and are encouraged by teachers' readiness to share obtained information with their children's future teachers using their own means.

Discussion and Future Work

This project highlights several important lessons learned for implementing technologybased DBDM tools in diverse preschool settings. First, for research groups co-creating an innovation tool for use in preschool classroom settings, it is critical to spend significant time in actual classrooms to find a balance between the intensity of intervention and its feasibility for children and accessibility for teachers. In our case, effective use of the LRA-GH involved implementing EBP in order to make high-quality instructional decisions about assessmentidentified literacy and behavior regulation weaknesses. Although preschool teachers already observe and support children's learning needs in their regular practice, use of the LRA-GH entails using systematic and intentional EBP for addressing identified weaknesses, of which many preschool teachers may not know about. However, scaffolding of and adjustments to EBP must be "built in" to the tool for enabling their translation into sustainable practice without extensive professional development. These modifications are essential, however, because extensive professional development is largely inaccessible to diverse preschool settings. During Years 1-2 exploration, we spent approximately 200 hours in classrooms observing, interviewing, and working with the participating teachers to fine-tune LRA-GH implementation. We found that routinely spending time in the classrooms was necessary to comprehensively understand and "fit in" with classroom culture and practices both unique in a given setting and common between

classrooms. These observations also provided insight as a means to generalize needs and tool refinements to other settings.

Regular time spent offers the framework for ongoing data collection and teacher feedback and allows room for iterative and ongoing tool refinement and improvement cycles. For example, initial drafts of children's storybook making created challenging trade-offs between concerns about feasibility (e.g., cost and preparation time), literacy skill intensity (e.g., how to gradually increase demands yet create a meaningful "story"), and child responsiveness (e.g., interests and background knowledge, drawing comfort, and letter formation experience). The iterative revision of this activity, based on evidence-based and developmentally appropriate practices, was made necessary by observing children and teachers in their natural preschool classroom settings. Through trying out different versions of this activity over time, we were able to develop a learning activity that regularly engaged children because it was sufficiently handson, open-ended and child-directed, and required few materials while remaining aligned with the overall literacy learning targets. Observation and tool refinement in these instances allowed the LRA-GH to better fit with existing preschool culture and practices, while maintaining the integrity of the research-based EBP.

Second, returning to the same site during the second year of exploration was important to observe and hone the LRA-GH tool and its implementation. Of course, every classroom year is different because the composition of learners changes. Documenting how these changes impacted tool implementation provided the research team with new considerations regarding acceptable use, adaptations needed to meet greater learner diversity, as well as changes in teacher implementation with more advanced knowledge and deeper understanding. For example, in Year 1 at P1 none of the children were identified with a developmental disability. However, in Year 2 nearly 20% of the class had an identified disability in which children received early intervention support from outside community supports for cognitive, language, behavior, and/or motor delays. Compared to the previous year, this change in learner composition impacted how the teacher implemented learning activities unrelated to her greater skill because it introduced the presence of specialists in the classroom, required that appropriate adaptations be made "on the fly" for full inclusion, and changed the depth with which concepts were explored. Studying implementation over time at the same sites, in this example with the same lead classroom teacher (and mostly different children, including a greater number with identified disabilities), was critical for getting a "real" sense of if and how the tool is implemented as intended after the glow of initial participation has worn off.

Last, there is an invisible challenge in aligning within and across preschool and kindergarten systems. There is systems-level incorporation of assessment in many high-quality preschools—recall that QRIS-Spark requires 4- and 5-star rated programs to assess children's developmental needs as part of their regular classroom practice. While "on paper" there appears continuity and movement by programs in the direction of administering research-based assessment tools, in reality, the actual *use* of assessment data to improve the quality of early childhood programming to strengthen children's development is far messier. It appears there is a disconnect between the use and understanding of terminology, in which the actual meaning and importance of key teaching and learning concepts gets lost in the shuffle of maintaining quality ratings and actually delivering associated EBP.

For example, the use of the term "curriculum" by preschool teachers varies widely to describe activities used in the classroom, from those intentionally organized with learning goals to those haphazardly pulled together from different sources with vague intentions. Similarly,

although tasked with "assessing" children's development, very little attention has been paid to helping teachers understand how to systematically document and evaluate children's needs and respond within the unique context of their classroom environment. That is, "high quality" early childhood centers are expected to engage in meaningful assessment of children's development without supportive guidance for making judgments that are based on widely accepted and standard criteria (rather than a particular product's conclusion by score calculation). In the absence of clear expectations for preschool development, the extent to which assessment can be meaningfully used to improve child outcomes is questionable and unfairly burdens teachers to "engage" in practices that they may not fully understand. Clearly, while QRIS-Spark ratings and the Oregon Early Learning and Kindergarten Guidelines encourage meaningful assessment and use of the data to improve teacher decision-making and child outcomes, high-quality and assessment-driven DBDM is not occurring despite documented widespread use of well-known and validated developmental assessments like the ASQ-3 and TS GOLD. The LRA-GH tool is specifically designed to help remedy this disjunction in systems alignment manifested as a disconnect in terminology use and the use of EBP.

When using implementation science as a framework for scaling up the use of an innovation or intervention, researchers are forced to identify gaps in alignment between stakeholders—in the exploration phase of Project ICEBERG, this included state administrators, preschool directors, community support organizations, and preschool directors and teachers. A new tool, even one that is research-based, might not take hold in the context of broader state investment initiatives in which the routine use of EBP in classrooms is far from clear.

Conclusion

The insights gained over the exploration stage of Project ICEBERG highlight the importance of having a strategic plan for having (and developing) the necessary supports to enable people with varying degrees of technology knowledge and comfort to have the confidence to adopt and effectively and sustainably implement new technology-based tools as intended. The lessons learned highlighted in this report emphasize a key guiding principle of our development work during exploration: The co-creation of an online assessment, curricular, and teacher training tool with early learning stakeholders and preschool partners that works cohesively within existing culture, systems, and classroom practices. Despite logistical challenges related to staffing changes and infrastructure issues (e.g., slow wireless connections at unexpected times), response to the LRA-GH has been overwhelmingly positive.

We encourage researchers to engage in implementation science strategies as they begin the process of scaling up their innovation to more systematically identify needs to fulfill and barriers to address before moving forward, as well as field-recognized assets that may further validate the relevance and benefits of use. Although challenging to consider multiple and diverse stakeholders, varying contexts, and situational demands early in this process, it is through these multi-layered connections (from classroom to state administration) that tools can have their greatest, sustainable impact.

References

- Bebell, D., Russell, M., & O'Dwyer, L. (2004). Measuring teachers' technology uses: Why multiple-measures are more revealing. Journal of Research on Technology in Education, 37(1), 45-63.
- Blase, K. A., Van Dyke, M., & Fixsen, D. L. (2013). Stages of implementation analysis: Where are we? Chapel Hill, NC: Frank Porter Graham Child Development Institute, University of North Carolina.
- Blase, K., Kiser, L. and Van Dyke, M. (2013). The Hexagon Tool: Exploring context. ChapelHill, NC: National Implementation Research Network, Frank Porter Graham ChildDevelopment Institute, University of North Carolina.
- Chinman, M., Imm, P., & Wandersman, A. (2004) Getting To Outcomes 2004: Promoting accountability through methods and tools for planning, implementation, and evaluation.Santa Monica, CA: RAND.
- Claessens, A., Duncan, G., & Engel, M. (2009). Kindergarten skills and fifth-grade achievement: Evidence from the ECLS-K. *Economics of Education Review*, *28*, 415-427.
- Coffman, J. (2007). A framework for evaluating systems initiatives. Boston, MA: Third Sector New England. Boston, MA: The Build Initiative.
- Fixsen, D. L., Blase, K. A., Naoom, S., & Wallace, F. (2009). Core implementation components. *Research on Social Work Practice*, 19, 531-540. doi:10.1177/1049731509335549
- Fixsen, D. L., Naoom, S. F., Blase, K. A., Friedman, R. M., & Wallace, F. (2005).
 Implementation research: A synthesis of the literature (FMHI Publication #231). Tampa, FL:
 University of South Florida, Louis de la Parte Florida Mental Health Institute, The National
 Implementation Research Network.

- Flaspohler, P., Duffy, J., Wandersman, A., Stillman, L., & Maras, M. A. (2008). Unpacking prevention capacity: An intersection of research-to-practice models and community-centered models. *American Journal of Community Psychology*, *41*(3-4), 182-196. doi:10.1007/s10464-008-9162-3
- Herman, C. & Tabors, P. O. (2010). Teacher Strategies GOLD: Birth Through Kindergarten [Kit]. Bethesda, MD: Teaching Strategies, Inc.
- Hew, K. F., & Brush, T. (2007). Integrating technology into K-12 teaching and learning: Current knowledge gaps and recommendations for future research. Educational Technology Research and Development, 55(3), 224-252. doi:10.1007/s11423-006-9022-5
- Horner, R., Blitz, C., & Ross, S. W. (2014). The importance of contextual fit when implementing evidence-based interventions (ASPE Issue Brief). Washington, DC: Office of the Assistant Secretary for Planning and Evaluation, Office of Human Services Policy, U.S. Department of Health and Human Services.
- Irvin, P. S., Pilger, M., Sáez, L., & Alonzo, J. (2016). Innovation need survey: Implementing a technology tool to improve early data-based decisions to address and prevent learning disabilities (Technical Report No. 1602). Eugene, OR: Behavioral Research and Teaching, University of Oregon.
- Kainz, K., & Metz, A. (2016). Causal thinking for embedded, integrated implementation research. *Evidence & Policy: A Journal of Research, Debate and Practice*. doi:10.1332/174426416X14779418584665
- Metz, A., & Bartley, L. (2012). Active Implementation Frameworks for program success: How to use implementation science to improve outcomes for children. *Zero to Three Journal, 32*(4), 11-18.

- Metz, A., Bartley, L., Ball, H., Wilson, D., Naoom, S., & Redmond, P. (2015). Active
 Implementation Frameworks for successful service delivery: Catawba County Child
 Wellbeing Project. *Research on Social Work Practice*, 25, 415-422.
- Metz, A., Louison, L., Lanier, P., & Loper, A. (2018). A deeper dive on assessing contextual fit. Presentation at the Summer Institute on Implementation Science, Chapel Hill, NC
- Metz, A., Naoom, S. F., Halle, T., & Bartley, L. (2015). An integrated stage-based framework for implementation of early childhood programs and systems (OPRE Research Brief 2015-48). Washington, DC: Office of Planning, Research and Evaluation, Administration for Children and Families, U.S. Department of Health and Human Services.
- Meyers, D. C., Durlak, J. A., & Wandersman, A. (2012). The quality implementation framework:
 A synthesis of critical steps in the implementation process. *American Journal of Community Psychology*, *50*, 462–480. doi:10.1007/s10464-012-9522-x
- National Center on Early Childhood Quality Assurance. (2018). QRIS Resource Guide. Retrieved from https://qrisguide.acf.hhs.gov/index.cfm?do=qrisstateinfo&stateId=87
- Oregon Department of Education. (2017). Oregon's Early Learning and Kindergarten Guidelines. Salem, OR: Early Learning Division, Oregon Department of Education.
- Reynolds, A. J., Magnuson, K. A., & Ou, S. (2010). Preschool-to-third grade programs and practices: A review of research. *Children and Youth Services Review*, *32*, 1121–1131.
- Rimm-Kaufman, S. E., Pianta, R. C., & Cox, M. J. (2000). Teachers' judgments of problems in the transition to kindergarten. *Early Childhood Research Quarterly*, *15*, 2, 147-166.
- Sáez, L., & Pilger, M. (November, 2016). Examining the feasibility of a tablet-administered learning receptiveness assessment (LRA). Poster presented at the National Association for the Education of Young Children Annual Conference, Los Angeles, CA.

- Squires, J., Bricker, D. & Potter, L. (2009). Ages & Stages Questionnaires, Third Edition (ASQ-3) User's Guide. Baltimore, MD: Paul H. Brookes.
- State Implementation and Scaling-up of Evidence-based Practices Center. (2013). Activity 1.1:
 Getting started with usable interventions. Chapel Hill, NC: The Active Implementation Hub,
 State Implementation and Scaling-up of Evidence-based Practices Center, National
 Implementation Research Network, University of North Carolina.

The White House Summit on Early Childhood Education. (2014). Washington, DC.

- Tindal, G. (2013). Curriculum-based measurement: A brief history of nearly everything from the 1970s to the present. *ISRN Education (International Scholarly Research Network), 29.*doi:10.1155/2013/958530
- University of Oregon. (2015-2017a). [Classroom activities interviews]. Unpublished raw data.

University of Oregon. (2015-2017b). [Classroom activities observations]. Unpublished raw data.

University of Oregon. (2015-2017c). [Classroom activities readiness]. Unpublished raw data.

- University of Oregon. (Fall, 2015-2017a). [Focus group: Implementation barriers]. Unpublished raw data.
- University of Oregon. (Fall, 2015-2017b). [Survey: Implementation needs]. Unpublished raw data.
- University of Oregon. (Spring, 2015-2017a). [Focus group: Implementation assets and challenges]. Unpublished raw data.
- University of Oregon. (Spring, 2015-2017b). [Survey: Implementation assets and challenges]. Unpublished raw data.
- Western Oregon University. (2018). Spark: Oregon Quality Rating and Improvement System. Retrieved from http://triwou.org/projects/qris

Yoshikawa, H., Weiland, C., Brooks-Gunn, J., Burchinal, M. R., Espinoza, L. M., Gormley, W. T., Ludwig, J., Magnuson, K. A., Phillips, D., & Zaslow, M. J. (2013). *Investing in our future: The evidence base on preschool education*. Washington, DC: Society for Research in Child Development.